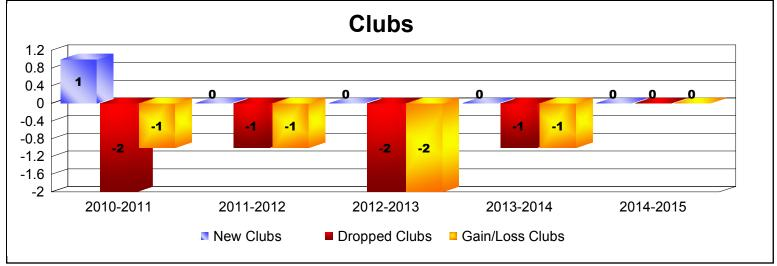
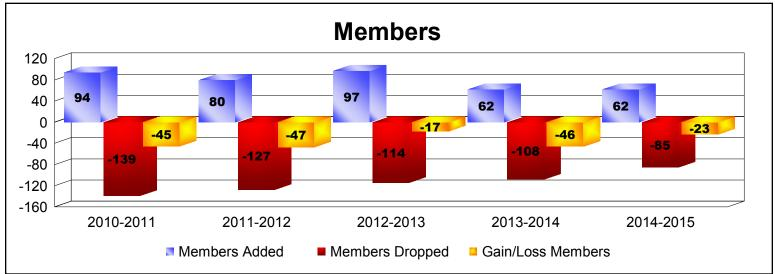
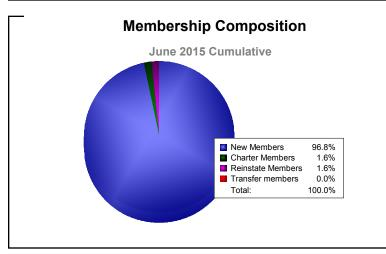
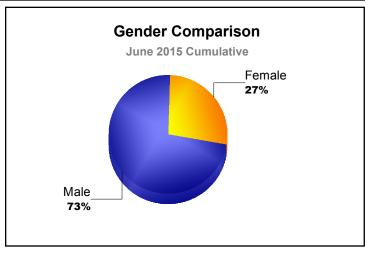
District 38 N As of June 2015 Cumulative

Year	New Clubs	Dropped Clubs	Gain/ Loss Clubs	New Members	Charter Members	Reinstate Members	Transfer Members	Total Member Added	Total Members Dropped	Gain/ Loss Members
2010-2011	1	-2	-1	62	27	2	3	94	-139	-45
2011-2012	0	-1	-1	70	0	3	7	80	-127	-47
2012-2013	0	-2	-2	81	1	1	14	97	-114	-17
2013-2014	0	-1	-1	58	3	0	1	62	-108	-46
2014-2015	0	0	0	60	1	1	0	62	-85	-23
Average	0	-1	-1	66	6	1	5	79	-115	-36









MBR0065 Page 1 of 1 7/23/2015 9:12:21AM